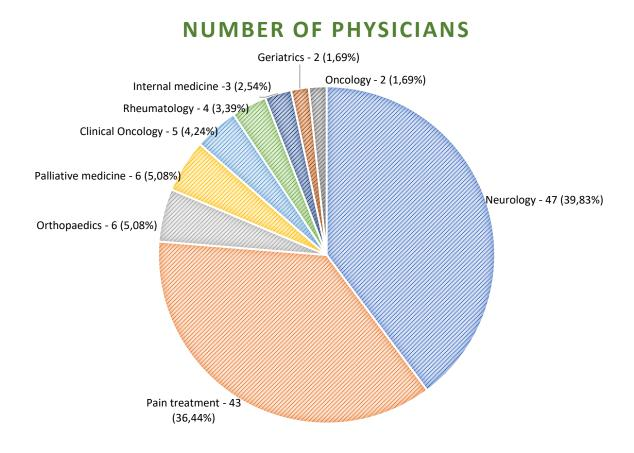
# Selected statistical outputs for the year 2020

Monitoring period: from July 1st, 2020 to December 31st, 2020

Number of submitted reports: 2151

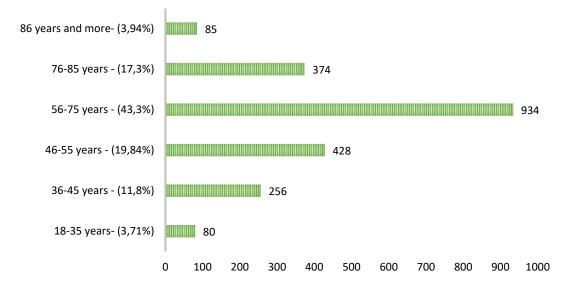
1. Number of physicians who submitted reports according to their specialization



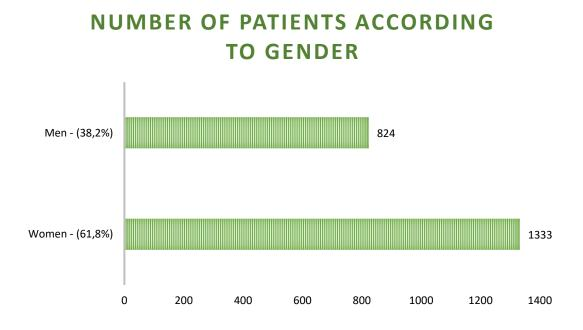
\* If a doctor reports under more than one specialization, it will be included in the number of physicians who have submitted reports according to their specialization more than one time.

#### 2. Number of patients according to age groups

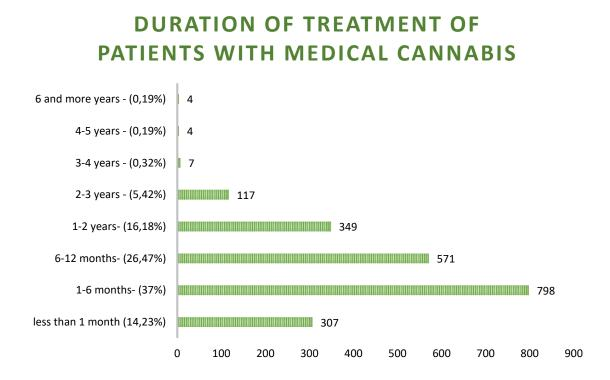
# NUMBER OF PATIENTS ACCORDING TO AGE GROUPS



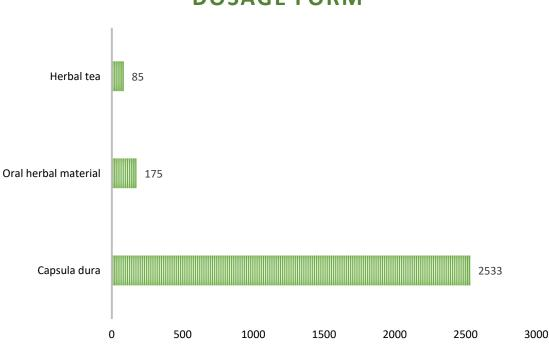
3. Number of patients according to gender



#### 4. Duration of treatment of patients with medical cannabis

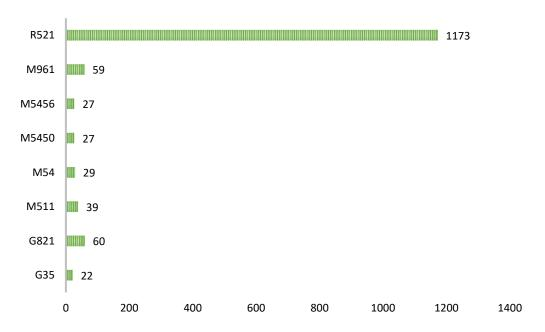


5. Three most common prescribed dosage forms of medical cannabis



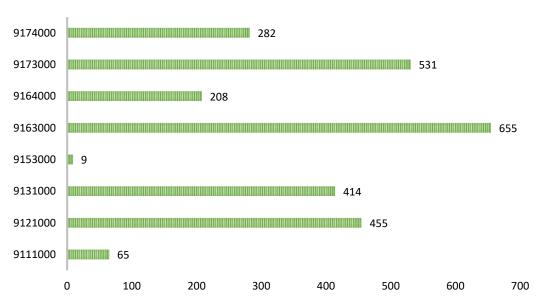
### **DOSAGE FORM**

6. Eight most common diagnoses for which medical cannabis was prescribed (number of times medical cannabis use was prescribed for a given diagnosis)



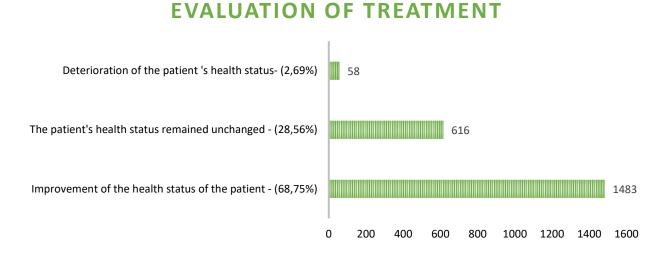
### DIAGNOSIS

7. Eight most common codes for which medical cannabis was prescribed (number of times a medical cannabis code was prescribed for a given diagnosis)



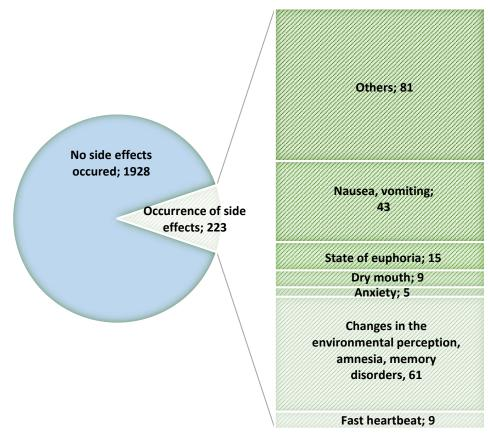
### MEDICAL CANNABIS CODE

#### 8. Evaluation of the treatment of medical cannabis by a physician



9. Information on the side effects that occurred during the treatment with an individuallyprepared medicinal product containing medical cannabis

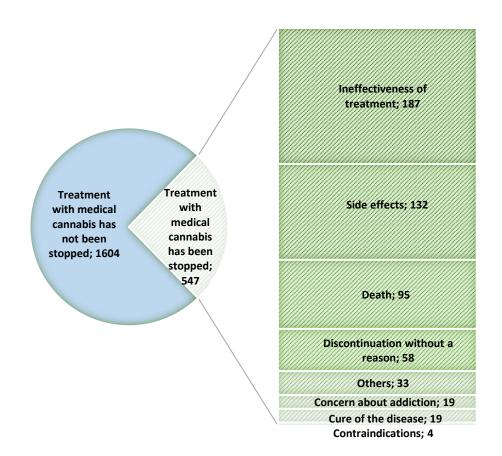
**No side effects occured:** 1928 reports from physicians **Occurrence of side effects:** 223 reports from physicians



### **SIDE EFFECTS**

#### **10.** Reasons for discontinuing medical cannabis treatment

**Treatment with medical cannabis has not been stopped:** 1604 reports from physicians **Treatment with medical cannabis has been stopped:** 547 reports from physicians



# **DISCONTINUATION OF TREATMENT**

SÚKL September 2021